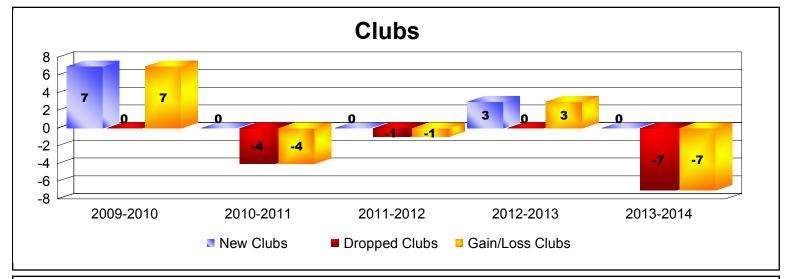
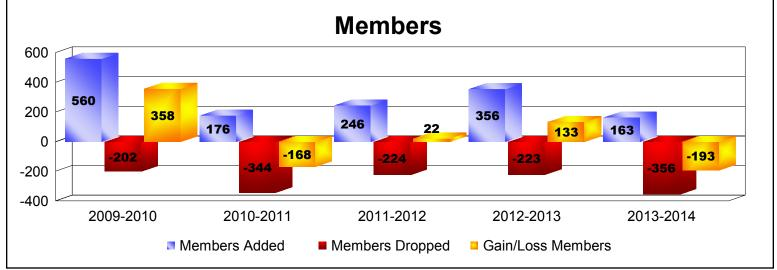
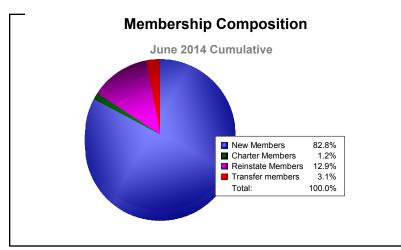
District LB 3

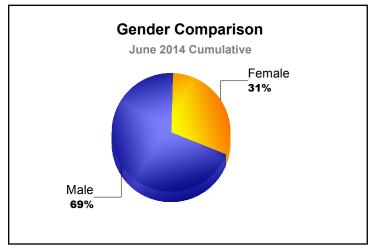
As of June 2014 Cumulative

Year	New Clubs	Dropped Clubs	Gain/ Loss Clubs	New Members	Charter Members	Reinstate Members	Transfer Members	Total Member Added	Total Members Dropped	Gain/ Loss Members
2009-2010	7	0	7	346	201	8	5	560	-202	358
2010-2011	0	-4	-4	157	1	10	8	176	-344	-168
2011-2012	0	-1	-1	217	0	15	14	246	-224	22
2012-2013	3	0	3	251	76	26	3	356	-223	133
2013-2014	0	-7	-7	135	2	21	5	163	-356	-193
Average	2	-2	0	221	56	16	7	300	-270	30









MBR0065 Page 1 of 1 9/2/2014 12:29:13PM